

PHOENIX ™ P2BB6M™ BLOCK AND BLEED VALVE

BLOCK AND BLEED VALVES

1/8" Bore Block and Bleed Valve

Block and bleed valves are designed for use with various instrumentation equipment and can be installed to control, isolate, measure, calibrate, equalize, drain or vent the pressure of gases and liquids. These globe pattern valves are of bar stock construction and are available in various materials, sizes. sealing styles, end connections and stem types. The valve features a two-valve block and bleed design with a 1/4" FNPT vent/ calibration port. Other features of the block and bleed valve are robust stems, bubble tight seals, and pinned bonnets.



Standard Features

Hydrotested at 150% of rated pressure (shell test). Nitrogen gas tested to 2000 psi.



Complies with ASME B31.1 & B31.3 shell testing procedures as standard. Ensures structural integrity of valve.

Seat tightness (zero leakage) verified to 110% of rated pressure. Nitrogen gas tested to 2000 psi.



Complies with ASME B31.1 & B31.3 seat testing procedures as standard. Ensures zero leakage at seats for proper calibration.

Packing below stem threads



Prevents corrosion of critical stem threads

Metal body-to-bonnet seals are in compression, not tension



Mitigates risk of stress cracking

Stem threads are rolled, not cut



Higher quality stem for longer service life

8 RMS stem finish



Extended packing life

Benefits

V-Style Teflon™ packing



30-40% less operational torque and less frequent packing adjustments than traditional Teflon™ packed

Pressure component materials sourced from the US, Canada or Europe



Reliable material traceability. MTR's provided with every order for pressure containing components.

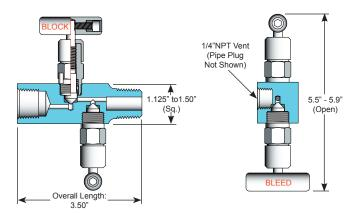
Solutions for Oil & Gas and Petrochemical Processing www.phoenixprecisionvalves.com



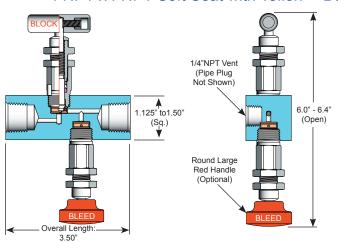


P2BB6M™ Block and Bleed Valve Technical Specifications

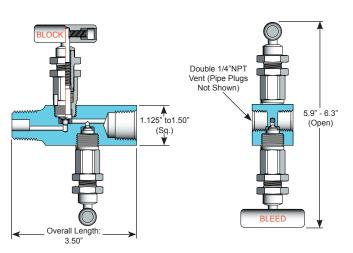
FNPT x MNPT Hard Seat with O-ring Bonnets



FNPT x FNPT Soft Seat with Teflon™ Bonnets



MNPT x FNPT Hard Seat with Grafoil™ Bonnets



Specifications:

Type: **P2BB** Valve, Globe Pattern Rating: Up to 6000 psi @ 100°F (41370 kPa @ 38°C)

Stem: Needle tip, Ball tip or flat tip (for soft seat) Packing: Viton™ O-ring, Teflon™ or Grafoil™

Seat: Integral, Delrin™ or Peek™

Handle: Removable Bore Size: 1/8"

Inlet Connections: 1/2" NPT to 3/4"NPT, SW or FT

(3/4" for Male NPT, SW Only)

Outlet Connections: Same as inlet

Bleed Port: 1/4" FNPT (includes 1/4" Pipe Plug)

Bonnet Lock: Pin or Plate Body Stock: 1.125" ~ 1.5" sq Weight: 1.7 ~ 1.8 lbs

Special Service: O2 or CL cleaning available*

*Other specifications or services may be available

Specifications:

Type: **P2BB** Valve, Globe Pattern Rating: Up to 6000 psi @ 100°F (41370 kPa @ 38°C)

Stem: Needle tip, Ball tip or Flat tip (for soft seat)
Packing: Viton™ O-ring, Teflon™ or Grafoil™

Seat: Integral, Delrin™ or Peek™

Handle: Removable Bore Size: 1/8"

Inlet Connections: 1/2" NPT to 3/4"NPT, SW or FT

(3/4" for Male NPT, SW Only)

Outlet Connections: Same as inlet

Bleed Port: 1/4" FNPT (includes 1/4" Pipe Plug)

Bonnet Lock: Pin or Plate Body Stock: 1.125" ~ 1.5" sq

Weight: 1.7 ~ 1.8 lbs

Special Service: O2 or CL cleaning available*

*Other specifications or services may be available

Specifications:

Type: **P2BB** Valve, Globe Pattern Rating: Up to 6000 psi @ 100°F (41370 kPa @ 38°C)

Stem: Needle tip, Ball tip or Flat tip (for soft seat)

Packing: Viton™ O-ring, Teflon™ or Grafoil™

Seat: Integral, Delrin™ or Peek™

Handle: Removable Bore Size: 1/8"

Inlet Connections: 1/2" NPT to 3/4"NPT, SW or FT

(3/4" for Male NPT, SW Only)

Outlet Connections: Same as inlet

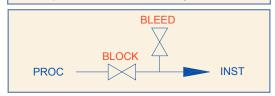
Bleed Port: 1/4" FNPT (includes 1/4" Pipe Plug)

Bonnet Lock: Pin or Plate Body Stock: 1.125" ~ 1.5" sq

Weight: 1.7 ~ 1.8 lbs

Special Service: O2 or CL cleaning available*

*Other specifications or services may be available

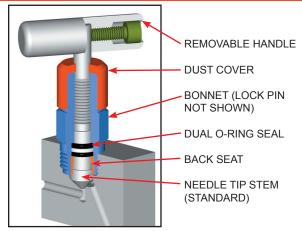




P2BB6M™ Block and Bleed Valve Bonnet, Stem and Seat Characteristics

O-Ring Bonnet Assembly

Standard Materials							
Valve	Body	Bonnet	Stem	Ball	Packing		
CS	ASTM A108CS	ASTM A108CS	ASTM A582 303SS	SEE OPTION CODES	Dual Viton™		
SC	ASTM A105CS	ASTM A182 316SS	ASTM A182 316SS	ON PAGE 4	O-ring with Teflon™		
316SS	ASTM A182 316SS	ASTM A182 316SS	ASTM A182 316SS		backup ring		



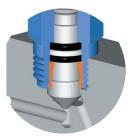
Teflon™ or Grafoil™ Bonnet Assembly

Standard Materials							
Valve	Body	Bonnet	Stem	Ball	Packing		
CS	ASTM A108CS	ASTM A108CS	ASTM A582 303SS	SEE OPTION CODES	Teflon™ and Grafoil™		
SC	ASTM A105CS	ASTM A182 316SS	ASTM A182 316SS	ON PAGE 4	Graioii		
316SS	ASTM A182 316SS	ASTM A182 316SS	ASTM A182 316SS				

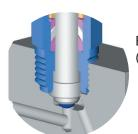
NOTE: Optional low torque Grafoil™ available (G4 Packing Code)

REMOVABLE HANDLE DUST COVER LOCKING ADJUSTER BONNET (LOCK PIN NOT SHOWN) "V" TYPE TEFLON™ (3 Pcs) or GRAFOIL™ PACKING BACK SEAT BALL TIP STEM (OPTIONAL)

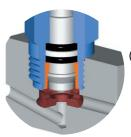
Stem and Seat Configurations



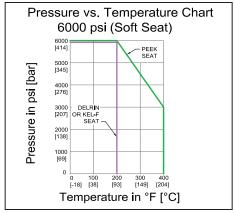
Needle Tip (Standard)



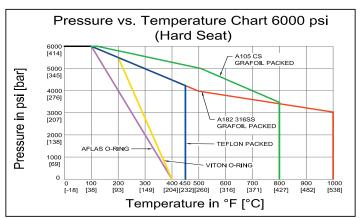
Ball Tip (Optional)



Flat Tip (Soft Seat)



Note: Packing material ratings based on manufacturer's specifications. Approximations only. Phoenix does not represent these values as finite. They are provided only as representative values.



Note: Body material specifications based on ASME B16.34 - 2009. Packing material ratings based on manufacturer's specifications. Approximations only. Phoenix does not represent these values as finite. They are provided only as representative values.



P2BB6M[™] Block and Bleed Valve Model Numbering System

Phoenix	Orifice Size	Туре	Inlet Size	Inlet Type	Outlet Size	Outlet Type	Material	Packing	Seat	Stem Tip
Р	2=1/8" (1/8" Bore)	BB6M (Block & Bleed)	4=1/4"	F=FNPT	4=1/4"	F=FNPT	SS=ASTM A182 316/316L	A=Aflas™	Integral (leave blank)	Needle or Flat Tip Standard (leave blank)
			8=1/2"	M=MNPT	8=1/2"	M=MNPT	SC=ASTM A105 CS**	V=Viton™ (FKM)	D= Delrin™	B=316SS Ball Tip
			12=3/4" (Male Only)	MS*=Male Socket weld	12=3/4" (Male Only)	MS*=Male Socket weld	CS=ASTM A108 CS**	T=Teflon™ (PTFE)	P= Peek™	BC=Ceramic Ball Tip
				FS*=Female Socket weld		FS*=Female Socket weld	C5=ASTM A350 LF2	G=Grafoil™		BM=Monel™ Ball Tip
				FT=Female Tube Fitting		FT=Female Tube Fitting	N4=Monel™ 400	G4=Low Torque Grafoil™		
							N6=Inconel™ 625			
							N8=Inconel™ 825			
							N2=Hastelloy™ C276			
EXAMPLI	E: P2BB6	M8M8FSS					e, 1/2" MNPT Inle edle Tip Stem	et, 1/2" FNPT	Outlet, 31	6 SS Body,
P	2	вв6м	8	М	8	F	ss	V		

Option Codes	Description
DV	Double Vent
LB	Bonnet Lock
СС	Chlorine Clean
ОС	Oxygen Clean
TG	SS Tag
SGI	Sour Gas ISO NACE Latest Rev.
RLR	Round Large Red Aluminum Handle for Bleed (Vent)
RC	Round Handle C.S.
RS	Round Handle S.S.
N4	Monel™ 400 Stem
N5	Monel [™] 500 Stem
N6	Inconel [™] 625 Stem
N8	Inconel [™] 825 Stem
N2	Hastelloy™ C276 Stem

Use with Confidence, Phoenix Precision Products Meet the Following Specifications:

- ✓ ASME B31.1 Power Piping
- ASME B31.3 Process Piping
- ASME B16.34 Valves Flanged, Thread, and Welding End
- API 598 Valve Inspection and Testing
- MSS SP-25 Standard Marking Systems for Valves, Fittings and Flange Unions
- MSS SP-99 Instrument Valves
- MSS SP-105 Instrument Valves for Code Applications
- NACE MR0175 for all 316SS valves and A105CS body/ 316SS bonnet (SC Material Code)

Seal and Seat Material Temperature Rating

Code	Description	MIN. TEMP	MAX. TEMP
Α	Aflas™	15°F (-10°C)	400°F (204°C)
V	Viton™	-20°F (-29°C)	400°F (204°C)
Т	Teflon™	-65°F (-54°C)	450°F (232°C)
D	Delrin™	-40°F (-40°C)	200°F (93°C)
Р	Peek™	-40°F (-40°C)	400°F (204°C)
G	Grafoil™ (SS Body) (CS Body)	-70°F (-56°C) -70°F (-56°C)	1000°F (537°C) 800°F (427°C)

Note: Grafoil™ is suitable for services in excess of 1000°F in a non-oxidizing environment.

For further information please contact:



Phoenix Precision Ltd. 2620 21st Street N.E. Calgary, Alberta T2E 7L3 Phone:(403) 291-3154 Fax: (403) 291-3292

email: phoenix@phoenixprecision.ca

Quality www.phoenixprecisionvalves.com

	Distributor /	Representativ	e:
--	---------------	---------------	----

l .	
l .	

Phoenix Precision Ltd. (PPL) provides the information herein in good faith but makes no representation as to its comprehensiveness or accuracy. The information contained herein is intended only as a guide to PPL products and services individuals using information must exercise independent judgment in evaluating product selection and determining product appropriateness for their particular purpose and system requirements. PPL MAKES NO REPRESENTATIONS OR WARRANTIES, EITHER EXPRESS OR IMPLIED, INCLUDING WITHOUT LIMITATION ANY WARRANTIES OF MERCHANTABILITY OR FITNESS FOR A PARTICULAR PURPOSE WITH RESPECT TO THE INFORMATION SET FORTH HERRIN OR THE PRODUCT(S) TO WHICH THE INFORMATION REFERS. ACCORDINGLY, PPL WILL NOT BE RESPONSIBLE FOR DAMAGES (OF ANY KIND OR NATURE, INCLUDING INCIDENTAL, INDIRECT, OR CONSEQUENTIAL DAMAGES) RESULTING FROM THE USE OF OR RELIANCE UPON THIS INFORMATION. Patents and Patents Pending in the U.S. and foreign countries. PPL reserves the right to change product designs and specifications without notice.

DELRIN, TEFZEL, VITON and TEFLON are registered trademarks (hereinafter referred to as TM) of E.l. Du Pont De Nemours and Company Corporation. PEEK is a registered TM of Whitford Wordwide Company and Whitford B.V. KEL-F is a registered TM of M.W. Kellogg Company, CRAFOIL is a registered TM of High Temperature Materials Inc. and Graftech INC. Corporation. AFLAS is a registered TM of Asahi Glass Co. Ltd. Corporation Japan. MONEL and INCONEL are registered TMs of Huntington Alloys Corporation. HASTELLOY is a registered TM of Haynes International, Inc.

© 2013 by Phoenix Precision Ltd. All rights reserved. Material in this brochure or catalogue may not be reproduced in whole or in part, in any form, without written permission from the publisher.

^{**}For code applications, A108 CS is unacceptable, A105 CS must be selected for CS valves.